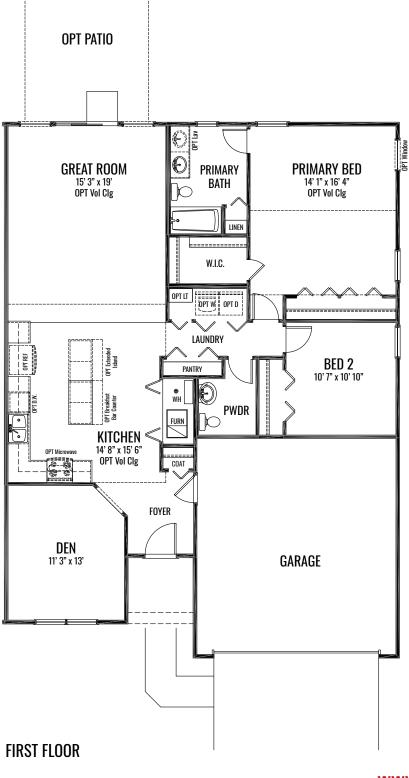


### THE AZALEA

1,469 Square Feet | 2-3 BDRM | 1-2 BATH



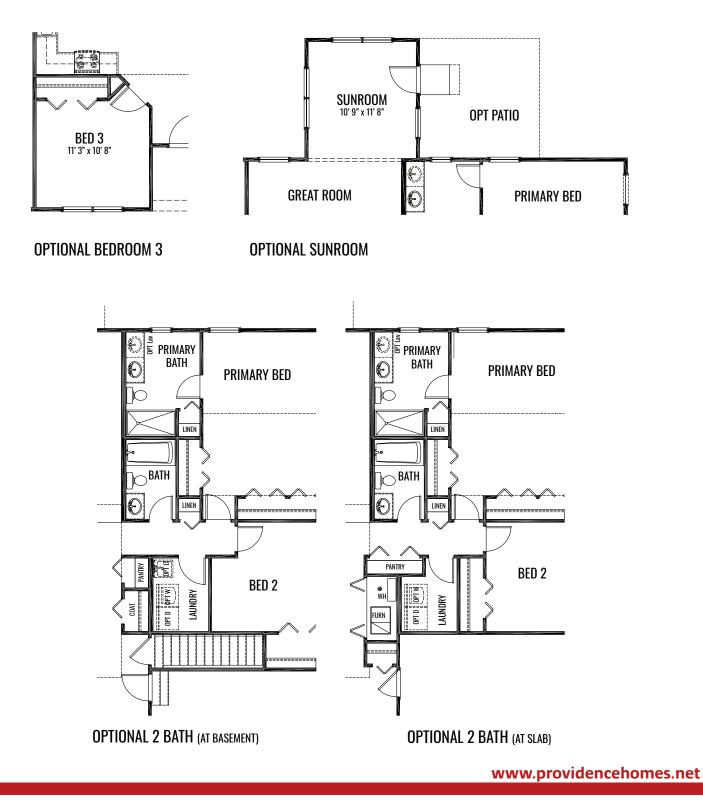
#### www.providencehomes.net

Artist's renderings may vary is precise detail as compared to actual construction . All dimensions are approximate. Providence Real Estate Development, LLC. DBA Providence Homes in an effort to improve its product, reserves the right to make changes without notice. Actual home may be built as shown or reversed as dictated by engineered site plan . © Copyright 2024, Providence Real Estate Development, LLC.



### THE AZALEA

1,469 Square Feet | 2-3 BDRM | 1-2 BATH

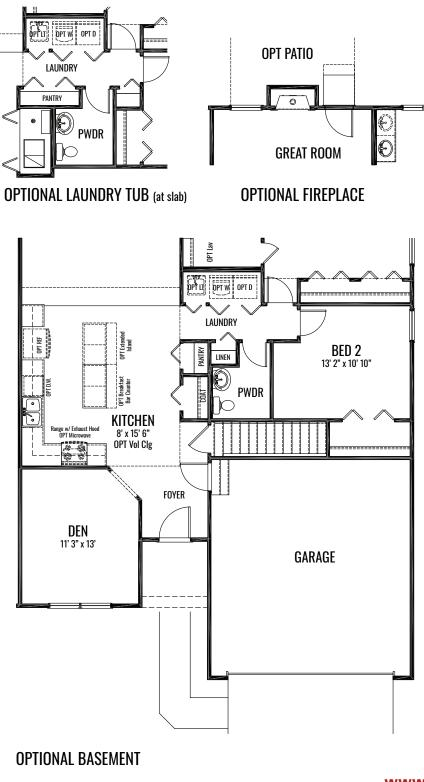


Artist's renderings may vary is precise detail as compared to actual construction . All dimensions are approximate. Providence Real Estate Development, LLC. DBA Providence Homes in an effort to improve its product, reserves the right to make changes without notice. Actual home may be built as shown or reversed as dictated by engineered site plan . © Copyright 2024, Providence Real Estate Development, LLC.



### THE AZALEA

1,469 Square Feet | 2-3 BDRM | 1-2 BATH



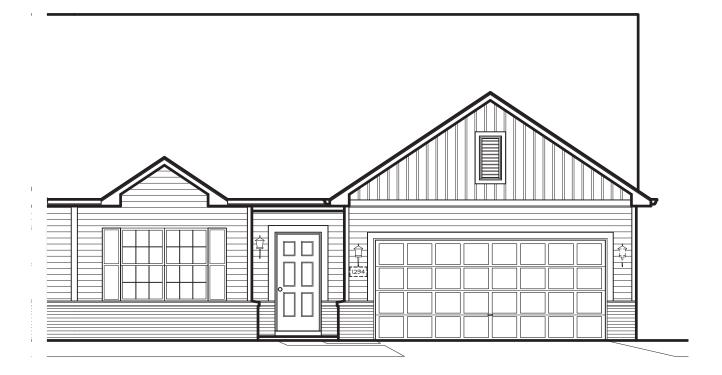
www.providencehomes.net

Artist's renderings may vary is precise detail as compared to actual construction . All dimensions are approximate. Providence Real Estate Development, LLC. DBA Providence Homes in an effort to improve its product, reserves the right to make changes without notice. Actual home may be built as shown or reversed as dictated by engineered site plan . © Copyright 2024, Providence Real Estate Development, LLC.



#### THE AZALEA

1,469 Square Feet | 2-3 BDRM | 1-2 BATH



**ELEVATION "A"** 

www.providencehomes.net

Artist's renderings may vary is precise detail as compared to actual construction. All dimensions are approximate. Providence Real Estate Development, LLC. DBA Providence Homes in an effort to improve its product, reserves the right to make changes without notice. Actual home may be built as shown or reversed as dictated by engineered site plan. © Copyright 2024, Providence Real Estate Development, LLC.



### THE AZALEA

1,469 Square Feet | 2-3 BDRM | 1-2 BATH



#### **ELEVATION "B"**

#### www.providencehomes.net

Artist's renderings may vary is precise detail as compared to actual construction. All dimensions are approximate. Providence Real Estate Development, LLC. DBA Providence Homes in an effort to improve its product, reserves the right to make changes without notice. Actual home may be built as shown or reversed as dictated by engineered site plan. © Copyright 2024, Providence Real Estate Development, LLC.